

PREMIUM Line Ultimate HCL

PREMIUM *Line Ultimate HCL* is surrounded by a narrow LED light frame, which gives distinction to the unmistakably elegant design.

Perfection in a rhythm of its own

The Human Centric Lighting (HCL) function supports biologically effective lighting: the latest LED technology automatically adapts the light to the user's biorhythm, meeting different needs at different times of day.

The consummate mirror cabinet

PREMIUM *Line Ultimate HCL* sets the standard in the superlative class of mirror cabinets. The light can be steplessly dimmed and the light colour can be easily adjusted – from candlelight (2000 K) to bright daylight (6500 K). The ambience is transformed at the touch of a button, supporting any activity in front of the mirror, such as application of make-up, shaving or styling of hair.

With its wide range of control options, PREMIUM *Line Ultimate HCL* gives architects and users latitude in personal lighting design, guaranteeing unparalleled comfort and convenience.

Colours

Anodised





Door handles

Easy opening thanks to integrated door handles.



App

Convenient control of lighting functions using the integrated membrane keypad or via app.

Properties:



Dimmable

Mirror cabinet with adjustable light brightness.



Tunable White

Adjustable light colour – from warm candlelight to cold makeup light.



Human Centric Lighting

Adaptable lighting – from minimal lighting for orienting at night to make-up lighting in the morning.



aga

Change the light colour and brightness for each time of day via app.



Continuously adjustable glass shelves

The beloved Schneider system featuring continuously adjustable glass shelves.



Recessed mounting

The mirror cabinet can be installed in the wall for less protrusion.



Indirect light

Glare-free light radiates upwards or downwards.

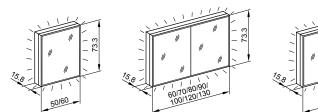


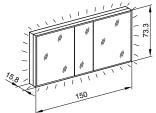
Direct light

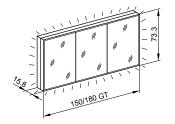
Direct light shines on the beholder and illuminates the face.



PREMIUM Line Ultimate HCL







Product details	
Cabinet	High quality aluminium profile, anodised or black matt design
Mounting	Surface or recessed mounting, maximum installation depth 9 cm
Doors	Hinged doors with soft door closure, robust hinge technology
Mirrors	Out- and inside
Glass shelves	Continuously adjustable, including safety shelf supports
Sockets	In models 50 – 60, a socket is fitted low down on the left or right (L/R); from cabinets of width 70 and upwards, a socket is fitted low down on the right side panel. From the 90 width socket is fitted low down on the internal wall.
Lighting	LED dimmable, all-round LED illumination, continuously adjustable from 2000 – 6500 K.
	Time of day control system with a button for functions inside on the side panel or via an app
Accessories	Magnifying mirror and handles
Protection class	IP44
Energy efficiency	Contains light sources of class A++ (new scale: D)

Other features and options

- Designation L/R refers to the socket position
- 1-doors models 50/1 und 60/1: Hinge opposite socket
- 3-doors models, door widths:150/3: 60/30/60 cm | 150/3/GT: 50/50/50 cm | 180/3/GT: 60/60/60 cm
- Intermediate wall: From the width 90 with 1, respectively 2 intermediate
- Models in black matt with mirrored back wall