

EASY Line Comfort

Featuring ample space, power and continuously adjustable glass shelves instead of built-in lighting, EASY *Line Comfort* is intelligently reduced to the essentials: a mirror and cabinet.

A great cabinet for small budgets

EASY *Line Comfort* offers exactly what a mirror cabinet needs to, including plenty of space, an interior that adapts to the needs of the use.


Less is more

EASY *Line Comfort* dispenses with lighting. This is not only easier on your budget, but also gives you the freedom to implement your own bathroom lighting concept. The continuously adjustable glass shelves also provide plenty of latitude to furnish the interior according to your requirements.

The mirror cabinets of EASY *Line Comfort* consist of white-lacquered aluminium profiles manufactured in Switzerland in trusted Schneider quality. The material is extremely durable and easy to clean.

Colour

White



A proven Schneider feature

Thanks to continuously adjustable glass shelves, the interior of the cabinet can be easily adapted to your needs.



Hinges and dampers

Durable hinges that operate effortlessly, doors with dampers.

Properties:



Continuously adjustable glass shelves

The beloved Schneider system featuring continuously adjustable glass shelves.



Recessed mounting

The mirror cabinet can be installed in the wall for less protrusion.



Swiss made

Planning, design and manufacturing takes place entirely at the Swiss factory in Flums.



Sustainability

All cabinets are made of 100% recyclable aluminium.*



Installation frame

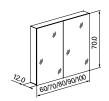
INSTALLATION FRAME universal for flush mounting

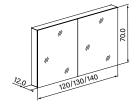
* 100% of our aluminium profiles are based on recycled aluminium. This has a used material content of approx. 80%.

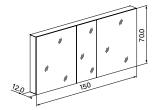


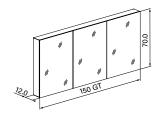
EASY Line Comfort











Product details	
Cabinet	High quality aluminium profile, white design
Mounting	Surface mounting, maximum installation depth 10 cm
Doors	Hinged doors with soft door closure, robust hinge technology
Mirrors	Out- and inside
Glass shelves	Continuously adjustable, including safety shelf supports
Socket	None
Lighting	None

Other features and options

- 1-door models 50/1 and 60/1: Hinge reversible left or right
- 3-doors models, door widths: 150/3: 60/30/60 cm | 150/3/GT: 50/50/50 cm
- Intermediate wall: From the width 120 with 1 intermediate wall
- Accessories: The accessory box Art. No. 139.001.01.00 GBP 40.00 excl. VAT, the magnifying mirror Art. No. 139.002.01.00 GBP 23.00 excl. VAT and the door handle TG 5 Art. No. 139.004.01.54 GBP 14.00 excl. VAT can be purchased individually