

ADVANCED Line Comfort TW

The next generation of the successful ADVANCED *Line* is here. With its doors projecting slightly from the frame, it appears to float in the bathroom – an impression that is further reinforced by the indirect light.

Indirect light for effortless elegance

Inside, a dimmable LED strip light fully illuminates the ADVANCED *Line Comfort*. For the first time, this light also provides indirect illumination, giving the bathroom an even more effortlessly sophisticated look.

Hidden light source

Outside, the light behind the mirror also shines indirectly around the cabinet, providing even, glare-free illumination of the room and your face. The adjustable light colour allows you to change the ambience at will – from a romantic candlelit mood to invigorating morning light.

- Dimmable tunable white LED strip light inside
- Light colour adjustable inside and out, from candlelight yellow (2000 K) to bright daylight (6500 K)
- Separate on/off switch for internal and external light
- Also available in black with mirrored back panel

Colour

White

Black



Strip light

Circumferential strip light inside generates unique, indirect lighting effect.



Light functions

Easy-to-control light functions via integrated membrane keypad.

* 100% of our aluminium profiles are based on recycled aluminium. This has a used material content of approx. 80%.

Properties:



Dimmable

Mirror cabinet with adjustable light brightness.



Tunable White

Adjustable light colour – from warm candlelight to cold makeup light.



Sustainability

All cabinets are made of 100% recyclable aluminium.*



Swiss made

Planning, design and manufacturing takes place entirely at the Swiss factory in Flums.



Continuously adjustable glass shelves

The beloved Schneider system featuring continuously adjustable glass shelves.



Recessed mounting

The mirror cabinet can be installed in the wall for less protrusion.



Indirect light

Glare-free light radiates upwards or downwards.



Installation frame

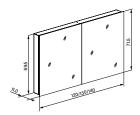
INSTALLATION FRAME universal for flush mounting

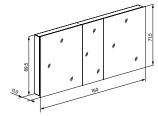


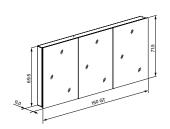
ADVANCED Line Comfort TW











Product details	
Cabinet	High quality aluminium profile, white or black matt design
Mounting	Surface or recessed mounting, maximum installation depth 10 cm
Doors	Hinged doors with soft door closure, robust hinge technology
Mirrors	Out- and inside
Glass shelves	Continuously adjustable, including safety shelf supports
Sockets	In models 50 – 60, a socket is fitted low down on the left or right (L/R); from cabinets of width 70 and upwards, a socket is fitted low down on the right side panel. From the 120 width socket is fitted low down on the internal wall.
Lighting	LED dimmable, all-round LED illumination inside, continuously adjustable from 2000 – 6500 K.
	Button for functions inside low down
Accessories	Magnifying mirror
Protection class	IP44
Energy efficiency	Contains light sources of class A++ (new scale: D)

Other features and options

- 1-door models 50/1 and 60/1: Hinge reversible left or right
- 3-doors models, door widths: 150/3: 60/30/60 cm | 150/3/GT: 50/50/50 cm
- Intermediate wall: From the width 120 with 1 intermediate wall
- Models in black matt with mirrored back wall
- Accessories: The accessory box Art. No. 139.001.01.00 GBP 40.00 excl. VAT can be purchased individually